# What's in the Proposed FY 2020 Budget?

# Highlights of the DC Budget in 15 Charts



### **Index of Charts**

#### Affordable Housing

Chart 1: Housing Production Trust Fund Proposed to Increase
Chart 2: No Additional Funding for Tenant Rental Assistance
Chart 3: Housing Production Trust Fund Fails to Dedicate 40% of Resources to DC's Lowest-Income Residents
Chart 4: Share of Renter Households That Are Cost-Burdened

#### Early Childhood Development

Chart 5: Budget Does Not Put Child Care Subsidies on Path to Matching Cost of High-Quality Care

#### **Employment & Training**

Chart 6: DOES Improves but Continues to Underspend Its Allocated Funding Chart 7: Funding for Subsidized Job Training Programs Slightly Decreased

#### **Health Care**

**Chart 8:** Funding for the DC Healthcare Alliance Continues to Rise Due to Higher Per-Participant Costs **Chart 9:** Alliance Participation Fell Dramatically When Burdensome Application Rules Were Adopted

#### **Homeless Services**

Chart 10: Homelessness Investments for Individuals Fall Short of the Need

#### Interim Disability Assistance (IDA)

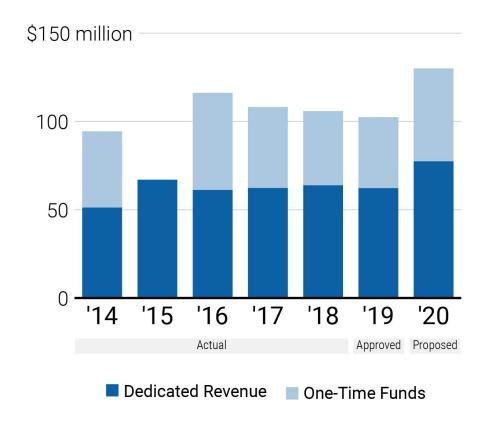
Chart 11: Funding for IDA Less Than Third of Peak Levels, Leaving Many Residents in Need

#### **PreK-12 Education**

Chart 12: School Funding Increase Doesn't Keep Up With Costs
Chart 13: Base Per-Student Funding Remains Below Adequate Level
Chart 14: Funding Add-Ons for "At-Risk" Students and English Language Learners Remain Below Adequacy Levels
Chart 15: Half of DCPS At-Risk Funds Will Be Diverted to Other Uses



#### Housing Production Trust Fund Proposed to Increase



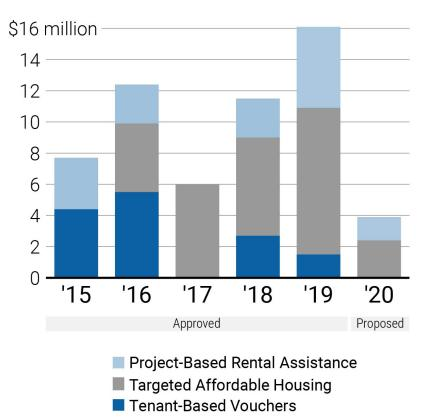
Note: All figures adjusted for inflation. Source: Fiscal Year 2014-2019 Budget & Financial Plans; Fiscal Year 2020 Proposed Budget & Financial Plan.

DC FISCAL POLICY INSTITUTE | DCFPI.ORG



#### No Additional Funding for Tenant Rental Assistance

New funds added in budget.



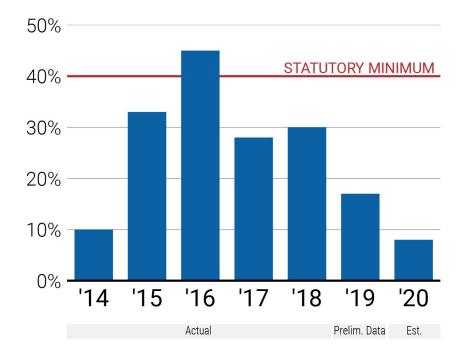
Note: Chart depicts increase from previous fiscal year, not total amount over time. All figures are adjusted for inflation. Source: Fiscal Year 2015-2019 Budget & Financial Plans; Fiscal Year 2020 Proposed Budget & Financial Plan; DC Council Committee Reports.

DC FISCAL POLICY INSTITUTE | DCFPI.ORG



#### Housing Production Trust Fund Fails to Dedicate 40% of Resources to DC's Lowest-Income Residents

Share of funds obligated in fiscal year to extremely low-income housing.



Note: For Fiscal Year 2019, DHCD provided preliminary data, expected to increase. Fiscal Year 2020 estimate is based on DCFPI analysis of proposed budget figures.

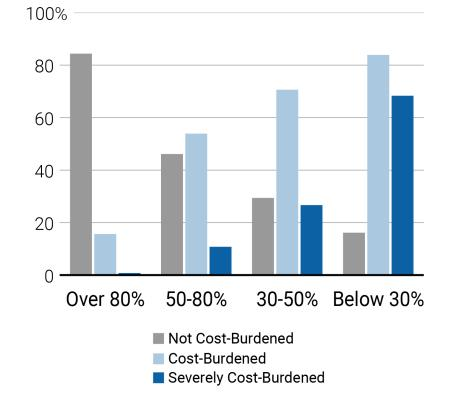
Source: Dept. of Housing and Community Development, 2018-2019.

DC FISCAL POLICY INSTITUTE | DCFPI.ORG



#### Share of Renter Households That Are Cost-Burdened

By Area Median Income (AMI) category.



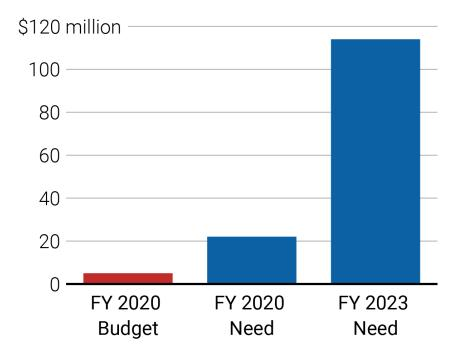
Note: The below 30% category excludes households with a household income of \$0; Cost-Burdened means renter households that spend over 30% of their income on rent and utilities; Severely cost-burdened is a subset of cost-burdened that means renter households that spend over half of their income on rent and utilities. Source: DCFPI analysis of 2016 American Community Survey 1-year Public Use Microdata Sample.

DC FISCAL POLICY INSTITUTE | DCFPI.ORG



# Early Childhood Development

Budget Does Not Put Child Care Subsidies on Path to Matching Cost of High-Quality Care



Source: Fiscal Year 2020 Proposed Budget & Financial Plan; Fiscal Impact Statement for "Birth to Three in  $\mbox{DC}"$ 

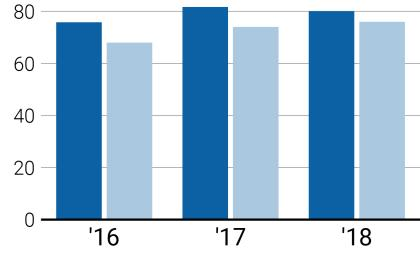
DC FISCAL POLICY INSTITUTE | DCFPI .ORG



# Employment & Training

#### DOES Improves but Continues to Underspend Its Allocated Funding





Budgeted Actual Expenditures

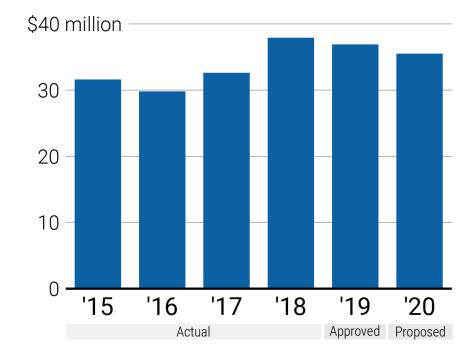
Note: Figures include the budget line items entitled "Workforce Development" and "State Initiatives". All figures are adjusted for inflation. Source: Fiscal Year 2016-2019 Budget & Financial Plans; Fiscal Year 2020 Proposed Budget & Financial Plan.

DC FISCAL POLICY INSTITUTE | DCFPI.ORG



# Employment & Training

#### Funding for Subsidized Job Training Programs Slightly Decreased



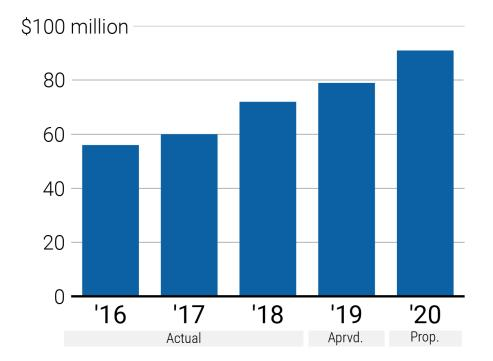
Note: Programs include Summer Youth Employment Program, Transitional Employment Program, DC Career Connections Program, and Learn Earn Advance Prosper. All figures are adjusted for inflation. Source: Fiscal Year 2016-2019 Budget & Financial Plans; Fiscal Year 2020 Proposed Budget & Financial Plan.

DC FISCAL POLICY INSTITUTE | DCFPI.ORG



### **Health Care**

#### Funding for the DC Healthcare Alliance Continues to Rise Due to Higher Per-Participant Costs



Note: All figures adjusted for inflation to equal 2020 dollars. Source: Fiscal Years 2015-19 Budget & Financial Plans; Fiscal Year 2020 Proposed Budget & Financial Plan.

DC FISCAL POLICY INSTITUTE | DCFPI.ORG



### **Health Care**

#### Alliance Participation Fell Dramatically When Burdensome Application Rules Were Adopted

DC Healthcare Alliance Enrollment



Source: July 2010 to November 2018 MCAC Enrollment Reports, Department of Health Care Finance.

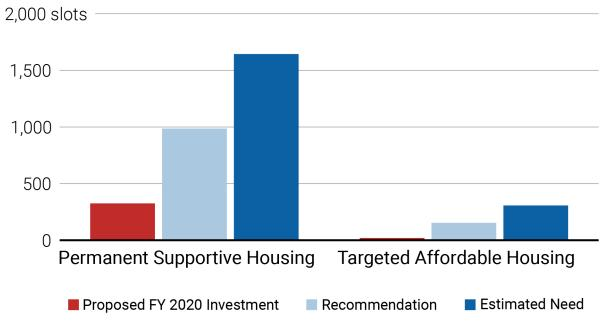
DC FISCAL POLICY INSTITUTE | DCFPI.ORG



9

# Homeless Services

### Homelessness Investments for Individuals Fall Short of the Need



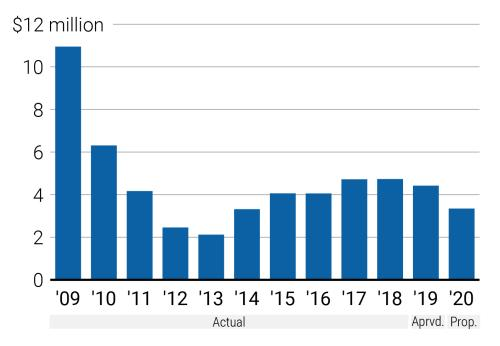
Source: Fiscal Year 2020 Proposed Budget & Financial Plan; The Way Home Fiscal Year 2020 Budget Recommendations and Policy Priorities

DC FISCAL POLICY INSTITUTE | DCFPI.ORG



# Interim Disability Assistance (IDA)

### Funding for IDA Less Than Third of Peak Levels, Leaving Many Residents in Need



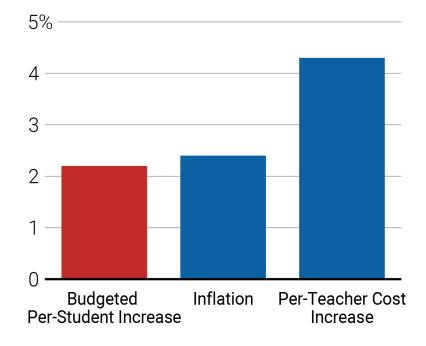
Note: All figures are adjusted for inflation.

Source: Department of Human Services; Fiscal Year 2011-2019 Budget & Financial Plans; Fiscal Year 2020 Proposed Budget & Financial Plan.

DC FISCAL POLICY INSTITUTE | DCFPI.ORG



### School Funding Increase Doesn't Keep Up With Costs

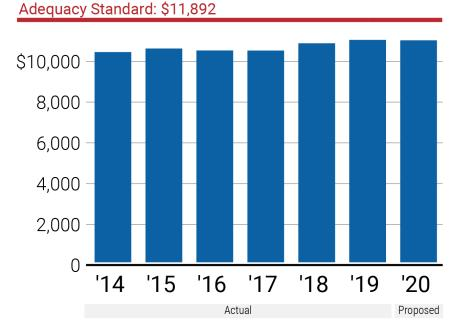


Source: Fiscal Year 2020 Proposed Budget & Financial Plan; DCPS School Budget Allocations, CPU-U

DC FISCAL POLICY INSTITUTE | DCFPI.ORG



#### Base Per-Student Funding Remains Below Adequate Level



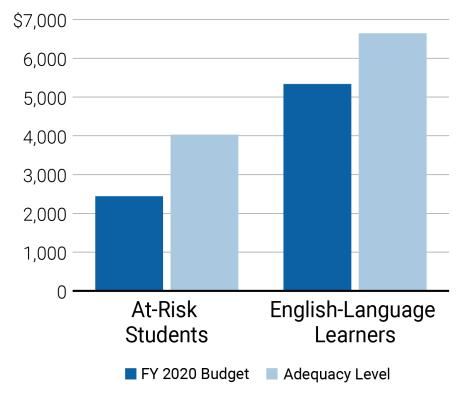
Note: All figures adjusted for inflation to equal Fiscal Year 2020 dollars Source: Fiscal Year 2014-2019 Budget & Financial Plans; Fiscal Year 2020 Proposed Budget & Financial Plan; 2013 DC Adequacy Study

DC FISCAL POLICY INSTITUTE | DCFPI.ORG



#### Funding Add-Ons for "At-Risk" Students and English Language Learners Remain Below Adequacy Levels

Amount added per student.

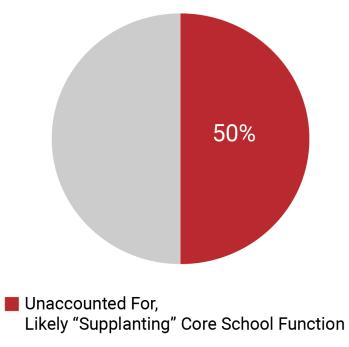


Source: Fiscal Year 2020 Proposed Budget & Financial Plan; 2013 Adequacy Study

DC FISCAL POLICY INSTITUTE | DCFPI.ORG



### Half of DCPS At-Risk Funds Will Be Diverted to Other Uses



Budgeted to Support Supplemental Staff and Targeted Programs

Source: Analysis of Initial 2019-20 allocations by Mary Levy, March 2019

DC FISCAL POLICY INSTITUTE | DCFPI.ORG



For DCFPI's Fiscal Year 2020 Budget Toolkit, visit <u>https://www.dcfpi.org/all/fiscal-year-2020-budget-toolkit/</u>

